#### PLEASE KEEP ME WITH YOUR PROOF OF PURCHASE FOR FUTURE REFERENCE



### **ASSEMBLY INSTRUCTIONS**

### 120cm Aluminium Round Table

(69112012 / 69621129 / 67403003 / 60903023)

### ATTENTION:

- 1. Please read these instructions carefully before assembly
- 2. Aluminium is soft metal and over tightening may strip thread or break the part
- 3. **DO NOT** use power tools
- 4. Please allow 30 minutes for assembly
- 5. Although assembly only requires 1 person it is advised that a second person be present to help turn the table over and into position when fully assembled.

### **ASSEMBLY STEPS:**

- 1. Turn the table top frame (A) upside down on a soft clean surface
- 2. Place glass in safe place whilst assembling table
- 3. LOOSELY attach legs (B) to table top (A) with bolts (D) and big flat washers (E) using spanner (F) DO NOT TIGHTEN THE BOLTS AT THIS STAGE
- 4. Tighten all bolts using spanner one by one being careful not to over tighten any as this will cause the thread to become damaged
- 5. Turn table top over and place in desired position
- 6. Place glass (C) back on table and gently press down to ensure glass is secure, then put parasol bungs & reducers (G) into the hole

For more information regarding maintenance of your furniture please visit <a href="http://www.hartmanuk.com">http://www.hartmanuk.com</a>

Component's				Fixings				
Parts Picture	Description	Q'ty	Part no	Parts list	Parts Picture	Description	Q'ty	Part no.
	Table Top frame	1	69112012A 69621129A 67403003A 60903023A	D	8	M6*20mm bolt	16	1017162
				E	0	Big Flat washers	16	1061162
	Legs	4	69112012B 69621129B 67403003B 60903023B	F	2	Spanner	1	2002191
	Glass	1	69112012C 69621129C 67403003C 60903023C	G	000	Parasol bungs & reducers	3	2049164
	Parts Picture	Parts Picture Description  Table Top frame  Legs	Parts Picture Description Q'ty  Table Top frame  Legs 4	Parts Picture         Description         Q'ty         Part no           Table Top frame         1         69112012A 69621129A 67403003A 60903023A           Legs         4         69112012B 69621129B 67403003B 60903023B           Glass         1         69112012C 69621129C 67403003C	Parts Picture         Description         Q'ty         Part no         Parts list           Table Top frame         1         69112012A 69621129A 67403003A 60903023A         D           Legs         4         69112012B 69621129B 67403003B 60903023B         F           Glass         1         69112012C 69621129C 67403003C         G	Parts Picture         Description         Q'ty         Part no         Parts list         Parts Picture           Table Top frame         1         69112012A 69621129A 67403003A 60903023A         D         E           Legs         4         69112012B 69621129B 67403003B 609903023B         F           Glass         1         69112012C 69621129C 67403003C         G	Parts Picture         Description         Q'ty         Part no         Parts list         Parts Picture         Description           Table Top frame         1         69112012A 69621129A 67403003A 60903023A         D         M6*20mm bolt           Legs         4         69112012B 69621129B 69621129B 69621129B 67403003B 60903023B         F         Spanner           Glass         1         69112012C 69621129C 67403003C         G         Parasol bungs & reducers	Parts Picture         Description         Q'ty         Part no         Parts list         Parts Picture         Description         Q'ty           Table Top frame         1         69112012A 69621129A 67403003A 60903023A         D         M6*20mm bolt         16           Legs         4         69112012B 69621129B 67403003B 67403003B 60903023B         F         Spanner         1           Glass         1         69112012C 69621129C 67403003C         G         Parasol bungs & reducers         3

For replacement or lost spare parts please go to <a href="http://faq.hartmanuk.co.uk/spares/">http://faq.hartmanuk.co.uk/spares/</a>

Should you have any queries about your furniture your first point of contact should be the retailer from whom you purchased your product

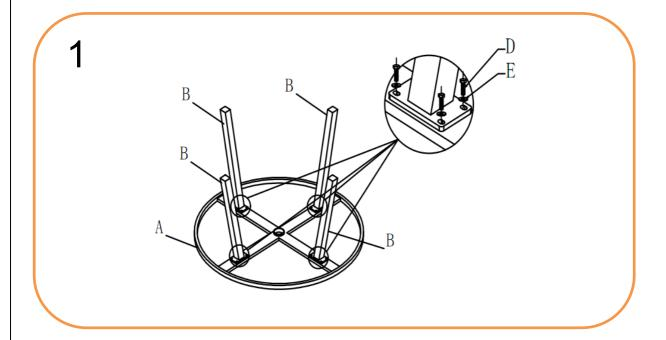
PLEASE KEEP ME WITH YOUR PROOF OF PURCHASE FOR FUTURE REFERENCE




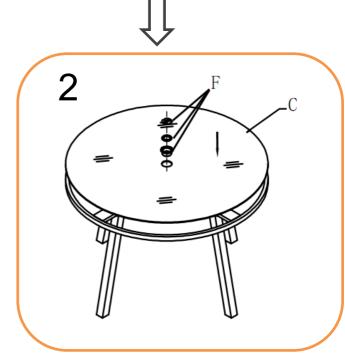
# **ASSEMBLY INSTRUCTIONS**

## 120cm Aluminium Round Table

(69112012 / 69621129 / 67403003 / 60903023)







For replacement or lost spare parts please go to <a href="http://faq.hartmanuk.co.uk/spares/">http://faq.hartmanuk.co.uk/spares/</a>

Should you have any queries about your furniture your first point of contact should be the retailer from whom you purchased your product